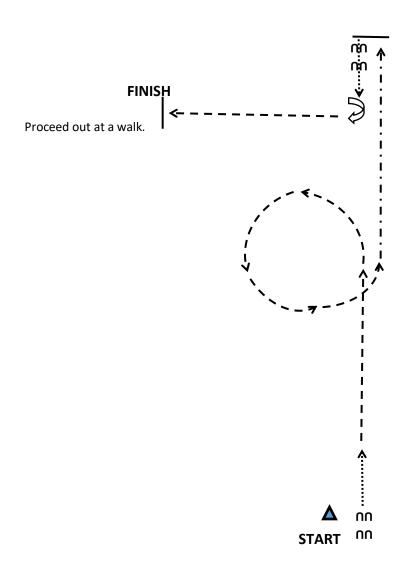
March 28, 2024

Horsemanship: All Walk/Trot classes 140A, 141A, 142, 143, 144, 145

- 1. Start at the cone and when signaled walk 4 horse lengths.
- 2. Jog and make a small circle left.
- 3. Extend the jog.
- 4. Stop and back the horse.
- 5. Pivot 3/4 turn right on the hindquarters.
- 6. Jog and stop.

Proceed out at a walk.

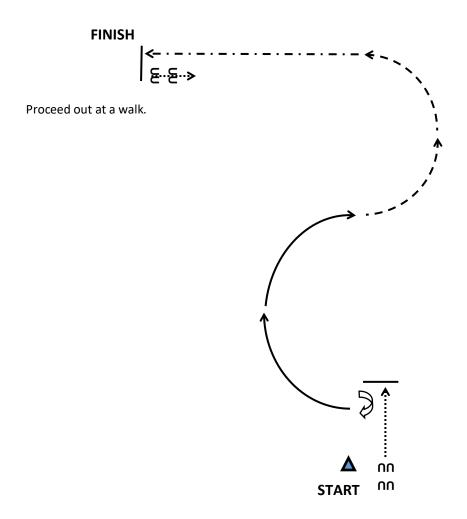


March 28, 2024

Horsemanship: 146A-All Breed, 147-Novice Youth, 148-Youth 13 & Under 151-Novice Amateur, 152N-Novice Amateur NSBA

- 1. Start at the cone and when signaled, walk 4 horse lengths.
- 2. Stop and pivot right on the hindquarters 3/4 turn.
- 3. Lope the right lead and 1/2 circle right.
- 4. Jog a 1/2 circle left.
- 5. Extend the jog.
- 6. Stop and back the horse.

Proceed out at a walk.

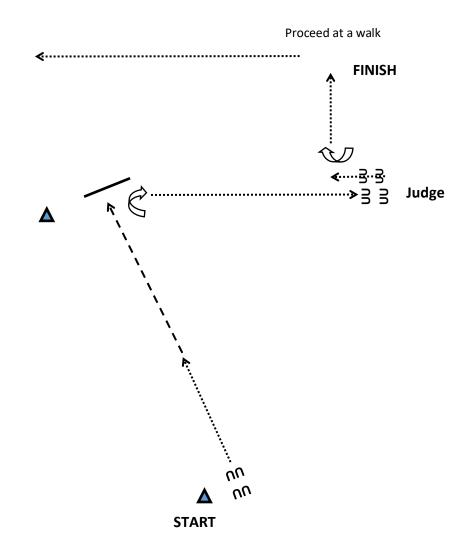


Spring Fling March 29, 2024

Showmanship: All Walk/Trot classes 358A, 359A, 360, 361, 362, 363

- 1. Start at cone and when signaled walk towards second cone.
- 2. Half way between the cones trot to the second cone. NOTE: APHA Amateur walk/trot class will walk only
- 3. Stop and pivot to face the judge.
- 4. Walk to the judge.
- 5. Set the horse up for the inspection.
- 6. The judge will inspect the horse.
- 7. When dismissed back the horse.
- 8. Pivot 3/4 turn.
- 9. Walk out to finish the pattern .

Proceed out at a walk.

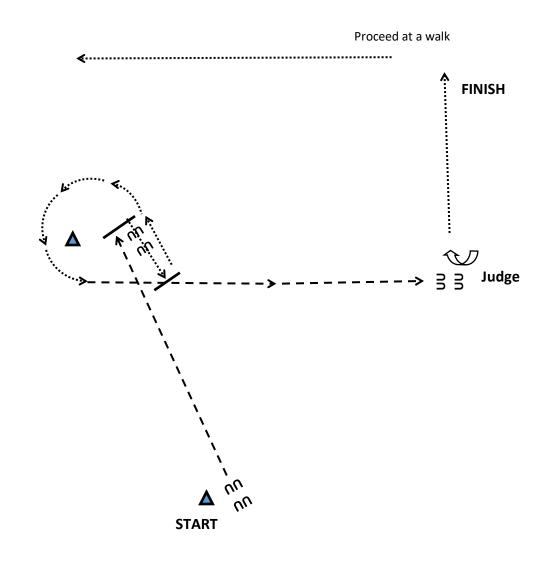


Spring Fling March 29, 2024

Showmanship: 364A-All Breed, 365-Youth 18 & Under SPB, 366-Novice Youth, 367-Novice Amateur, 368N-Novice Amateur NSBA, 369-Youth 13 & Under

- 1. Start at cone and when signaled trot to the second cone.
- 2. Stop and back the horse 2 horse lengths.
- 3. Walk a small circle left around the cone.
- 4. Trot to the judge.
- 5. Set the horse up for the inspection.
- 6. The judge will inspect the horse.
- 7. When dismissed pivot 3/4 turn.
- 8. Walk out to finish the pattern .

Proceed out at a walk.

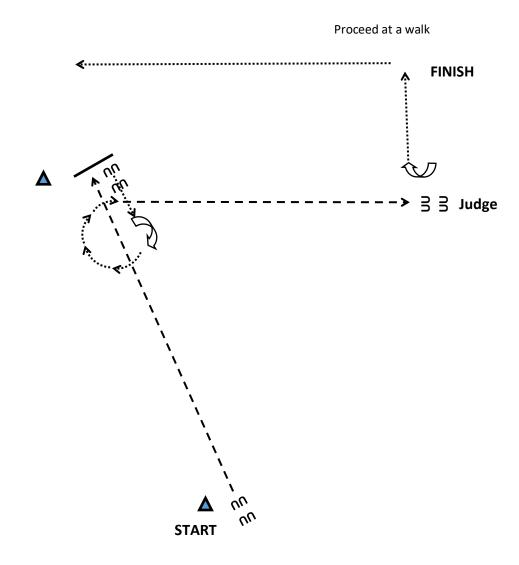


Spring Fling March 29, 2024

Showmanship: 370-Youth 18 & Under, 371-Amateur All Ages, 372N-Amateur All Ages NSBA 373-Amateur SPB All Ages, 374-Amateurs Masters 45 & Over, 375N-Amateurs Masters 45 & Over NSBA

- 1. Start at cone and when signaled trot to the second cone.
- 2. Stop and back two horse lengths.
- 3. Pivot 3/4 turn.
- 4. Walk a tight circle right in front of the cone and towards the judge.
- 5. Trot to the judge.
- 6. Set the horse up for the inspection.
- 7. The judge will inspect the horse.
- 8. When dismissed pivot 3/4 turn.
- 9. Walk out to finish the pattern .

Proceed out at a walk.

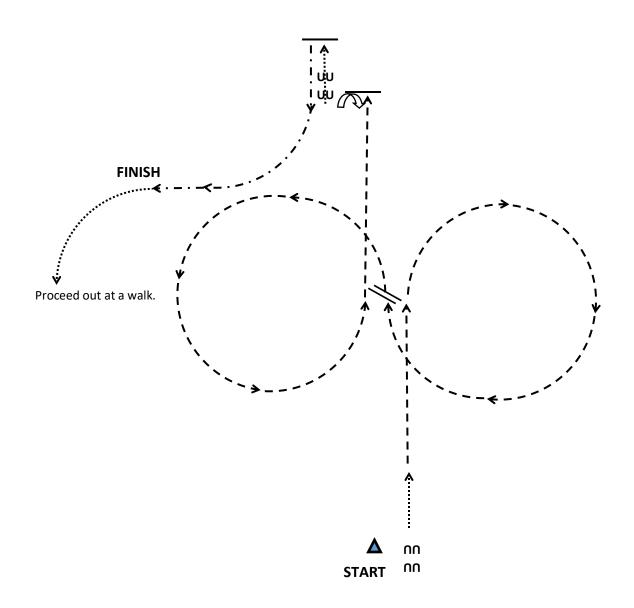


March 29, 2024

Equitation: All Walk/Trot classes 424A, 425A, 426, 427, 428, 429

- 1. Start at the cone and when signaled walk a few horse lengths.
- 2. Posting trot on left diagonal and circle right.
- 3. Close the circle, change the diagonal posting trot and circle left.
- 4. Close the circle and continue straight.
- 5. Stop the horse.
- 6. Pivot right on the forehand 1/2 turn.
- 7. Back the horse.
- 8. Sit the trot and turn right to finish the pattern .

Proceed out at a walk.

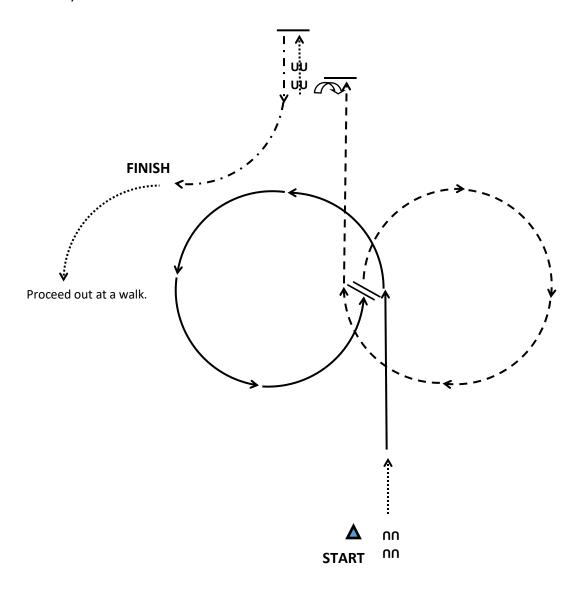


March 29, 2024

Equitation: 430A-All Breed, 431-Novice Youth, 432-Youth 13 & Under, 435-Novice Amateur, 436N-Novice Amateur NSBA

- 1. Start at the cone and when signaled, walk 3 horse lengths.
- 2. Canter on left lead and circle left.
- 3. Close the circle and trot, posting trot left diagonal and circle right.
- 4. Close the circle and continue straight.
- 5. Stop the horse.
- 6. Pivot right on the forehand 1/2 turn.
- 7. Back the horse.
- 8. Sit the trot and turn right to finish the pattern.

Proceed out at a walk.

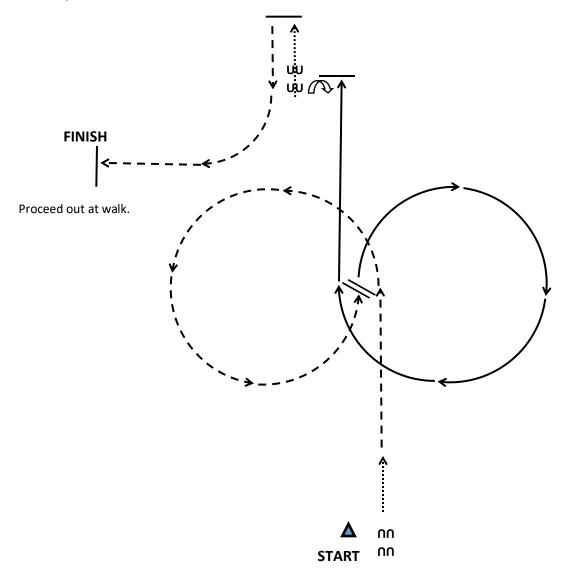


March 29, 2024

Equitation: 433-Youth 18 & Under, 434-Youth 18 & Under SPB, 437—Amateur All Age, 438N-Amateur All Age NSBA, 439-Amateur SPD All Age 440-Amateur Masters 45 & Over, 441N-Amateur Masters 45 & Over NSBA

- 1. Start at the cone and when signaled, walk 3 horse lengths.
- 2. Posting trot right diagonal and circle left.
- 3. Close the circle and canter right lead and circle right.
- 4. Close the circle and continue straight.
- 5. Stop the horse.
- 6. Pivot right on the forehand 1/2 turn.
- 7. Back the horse.
- 8. Posting trot left diagonal and turn right and stop.

Proceed out at a walk.



March 28, 2024

Horsemanship: 149-Youth 18 & Under, 150-Youth 18 & Under SPB 153-Amateur All Ages, 154N-Amateur All Ages NSBA, 155-Amateur SPB All Ages 156-Amateur Masters 45 & Over, 157N-Amateur Masters 45 & Over NSBA

- 1. Start at the cone and when signaled, walk 4 horse lengths.
- 2. Stop and pivot right on the hindquarters 3/4 turn.
- 3. Lope the right lead and 1/2 circle right and straight.
- 4. Stop and back the horse.
- 5. Lope the left lead and 1/2 circle left.
- 6. Jog an "S".
- 7. Extend the jog straight.
- 8. Stop to finish the pattern .

Proceed out at a walk.

